
Vishay High Power Products

Schottky Rectifier, 2 x 6 A



SHA

PRODUCT SUMMARY				
I _{F(AV)}	2 x 6 A			
V _R	35 to 45 V			

FEATURES

- 175 °C T_J operation
- Center tap TO-220 package
- Low forward voltage drop
- High frequency operation
- High purity, high temperature epoxy encapsulation for enhanced mechanical strength and moisture resistance
- Guard ring for enhanced ruggedness and long term reliability
- Designed and qualified for industrial level

DESCRIPTION

The 12CTQ... center tap Schottky rectifier series has been optimized for low reverse leakage at high temperature. The proprietary barrier technology allows for reliable operation up to 175 °C junction temperature. Typical applications are in switching power supplies, converters, freewheeling diodes, and reverse battery protection.

MAJOR RATINGS AND CHARACTERISTICS						
SYMBOL	CHARACTERISTICS	CHARACTERISTICS VALUES				
I _{F(AV)}	Rectangular waveform	12	А			
V _{RRM}	Range	35 to 45	V			
I _{FSM}	t _p = 5 μs sine	690	А			
V _F	6 Apk, T _J = 125 °C (per leg)	0.53	V			
TJ	Range	- 55 to 175	°C			

VOLTAGE RATINGS					
PARAMETER	SYMBOL	12CTQ035	12CTQ040	12CTQ045	UNITS
Maximum DC reverse voltage	V _R	35	40	45	V
Maximum working peak reverse voltage	V _{RWM}		40	45	v

ABSOLUTE MAXIMUM RATINGS					
PARAMETER	SYMBOL	TEST CONDITIONS		VALUES	UNITS
Maximum average per leg		50 % duty cycle at T_C = 160 °C, rectangular waveform		6	A
See fig. 5 per device	I _{F(AV)}			12	
Maximum peak one cycle	1	5 μ s sine or 3 μ s rect. pulse	Following any rated load condition and with rated V _{RRM} applied	690	A
non-repetitive surge current per leg See fig. 7	IFSM	10 ms sine or 6 ms rect. pulse		140	
Non-repetitive avalanche energy per leg E _{AS}		$T_{J} = 25 \text{ °C}, I_{AS} = 1.20 \text{ A}, L = 11.10 \text{ mH}$		8	mJ
Repetitive avalanche current per leg	betitive avalanche current per leg I_{AR} Current decaying linearly to zero in 1 μ s Frequency limited by T _J maximum V _A = 1.5 x V		•	1.20	А

12CTQ... Series

Vishay High Power Products Schottky Rectifier, 2 x 6 A



ELECTRICAL SPECIFICATIONS					
PARAMETER	SYMBOL	TEST CONDITIONS		VALUES	UNITS
Maximum forward voltage drop per leg See fig. 1	V _{FM} ⁽¹⁾	6 A	T _J = 25 °C	0.60	V
		12 A		0.73	
		6 A	T _J = 125 °C	0.53	
		12 A		0.64	
Maximum reverse leakage curent per leg See fig. 2	I _{RM} ⁽¹⁾	$T_J = 25 \ ^{\circ}C$	V_{R} = Rated V_{R}	0.8	mA
		T _J = 125 °C		7.0	
Threshold voltage	V _{F(TO)}	$T_J = T_J maximum$		0.35	V
Forward slope resistance	r _t			18.23	mΩ
Maximum junction capacitance per leg	CT	V_{R} = 5 V_{DC} (test signal range 100 kHz to 1 MHz) 25 $^{\circ}\mathrm{C}$		400	pF
Typical series inductance per leg	L _S	Measured lead to lead 5 mm from package body		8.0	nH
Maximum voltage rate of change	dV/dt	Rated V _R 10 000		10 000	V/µs

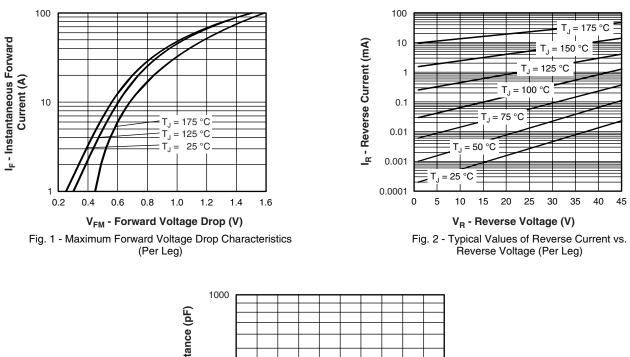
Note

 $^{(1)}\,$ Pulse width < 300 $\mu s,$ duty cycle < 2 %

THERMAL - MECHANICAL SPECIFICATIONS						
PARAMETER		SYMBOL	TEST CONDITIONS	VALUES	UNITS	
Maximum junction and storag	ge	T _J , T _{Stg}		- 55 to 175	°C	
Maximum thermal resistance junction to case per leg	,	D	DC operation See fig. 4	3.50		
Maximum thermal resistance junction to case per package		R _{thJC}	DC operation	1.75	°C/W	
Typical thermal resistance, case to heatsink		R _{thCS}	Mounting surface, smooth and greased	0.50		
Approximate weight				2	g	
				0.07	oz.	
Mounting torque minimum maximum				6 (5)	kgf · cm	
				12 (10)	(lbf · in)	
			1		Q035	
Marking device			Case style TO-220AB	12CT	Q040	
				12CT	12CTQ045	



Schottky Rectifier, 2 x 6 A Vishay High Power Products



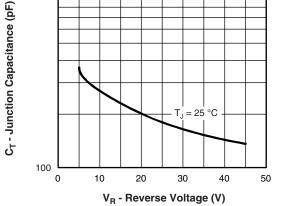
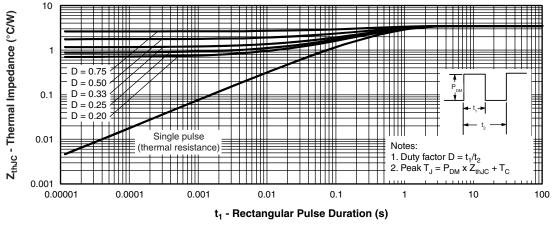
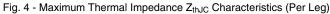


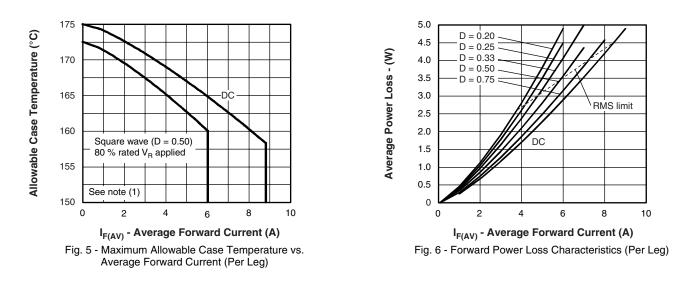
Fig. 3 - Typical Junction Capacitance vs. Reverse Voltage (Per Leg)





12CTQ... Series

Vishay High Power Products Schottky Rectifier, 2 x 6 A



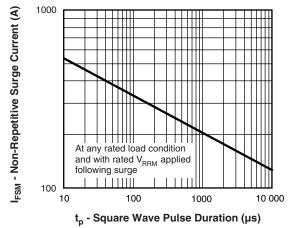


Fig. 7 - Maximum Non-Repetitive Surge Current (Per Leg)

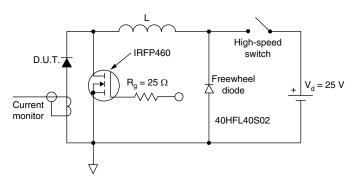


Fig. 8 - Unclamped Inductive Test Circuit

Note

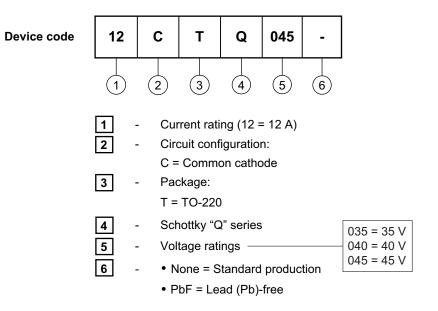
 $\begin{array}{l} \mbox{Pd} = \mbox{Forward power loss} = \mbox{I}_{F(AV)} \times \mbox{V}_{FM} \mbox{ at } (\mbox{I}_{F(AV)}/\mbox{D}) \mbox{ (see fig. 6);} \\ \mbox{Pd}_{REV} = \mbox{Inverse power loss} = \mbox{V}_{R1} \times \mbox{I}_{R} \mbox{ (1 - D); } \mbox{I}_{R} \mbox{ at } \mbox{V}_{R1} = 80 \ \% \mbox{ rated } \mbox{V}_{R} \end{array}$

⁽¹⁾ Formula used: $T_C = T_J - (Pd + Pd_{REV}) \times R_{thJC}$;



Schottky Rectifier, 2 x 6 A Vishay High Power Products

ORDERING INFORMATION TABLE



Tube standard pack quantity: 50 pieces

LINKS TO RELATED DOCUMENTS				
Dimensions http://www.vishay.com/doc?95222				
Part marking information http://www.vishay.com/doc?95225				



Vishay

Disclaimer

All product specifications and data are subject to change without notice.

Vishay Intertechnology, Inc., its affiliates, agents, and employees, and all persons acting on its or their behalf (collectively, "Vishay"), disclaim any and all liability for any errors, inaccuracies or incompleteness contained herein or in any other disclosure relating to any product.

Vishay disclaims any and all liability arising out of the use or application of any product described herein or of any information provided herein to the maximum extent permitted by law. The product specifications do not expand or otherwise modify Vishay's terms and conditions of purchase, including but not limited to the warranty expressed therein, which apply to these products.

No license, express or implied, by estoppel or otherwise, to any intellectual property rights is granted by this document or by any conduct of Vishay.

The products shown herein are not designed for use in medical, life-saving, or life-sustaining applications unless otherwise expressly indicated. Customers using or selling Vishay products not expressly indicated for use in such applications do so entirely at their own risk and agree to fully indemnify Vishay for any damages arising or resulting from such use or sale. Please contact authorized Vishay personnel to obtain written terms and conditions regarding products designed for such applications.

Product names and markings noted herein may be trademarks of their respective owners.